

# ENHANCER SERIES —





# A TOUCH OF TEXTURE, A GLAZE OF CREATIVITY.

For creative strokes of style and sophistication, enhance feature walls and rooms with a semi-transparent glaze-over for limitless possibilities.

The Enhancer series is a special line of semi-transparent Momento® Special Effect Paint that can be glazed over any existing wall colour, enhancing your favourite colours into exciting new walls.



ty eighteer sixty eight in three four hundred intern nine three three ty eleven zero four teen serverty the insets borty the threaty eight the severnine eightee ty fire three nine tentees thistees tot in hty eighteen sixty eight ine three four hundred inety nine three the nty eleven zero four renteen this teen forty si: ty eighteen sixty eight three four hunder histeen servity two rince forty the trute in ----TIMIT. TATATA -

ENHANCER SERIES Cosy and calm. Rejuvenating and exciting. The unique textures of FROST bring winter mornings touched with snow, pearl or gold.

# **SNOW FROST**

# **PEARL FROST**

# **GOLD FROST**





#### **Snow Frost**

#### **Pearl Frost** 01

**Gold Frost** 02

#### 03


All colours shown in this colour card are as close to actual Nippon Paint colours as modern printing techniques permit. Colour appearance/finishing will vary according to amount of coats, style of strokes applied and individual painting methods.


# ENHANCER SERIES CLOUD


Light, dreamy, breezy. CLOUD is a special finish of sophisticated semi-transparent colours with a tinge of pearl or gold.

# Base colour Autumn Blaze YO 1205D Glazed over with Sunkissed Citrus CG 186

# **CLOUD GOLD**







**Sunkissed Citrus** 

CG 186

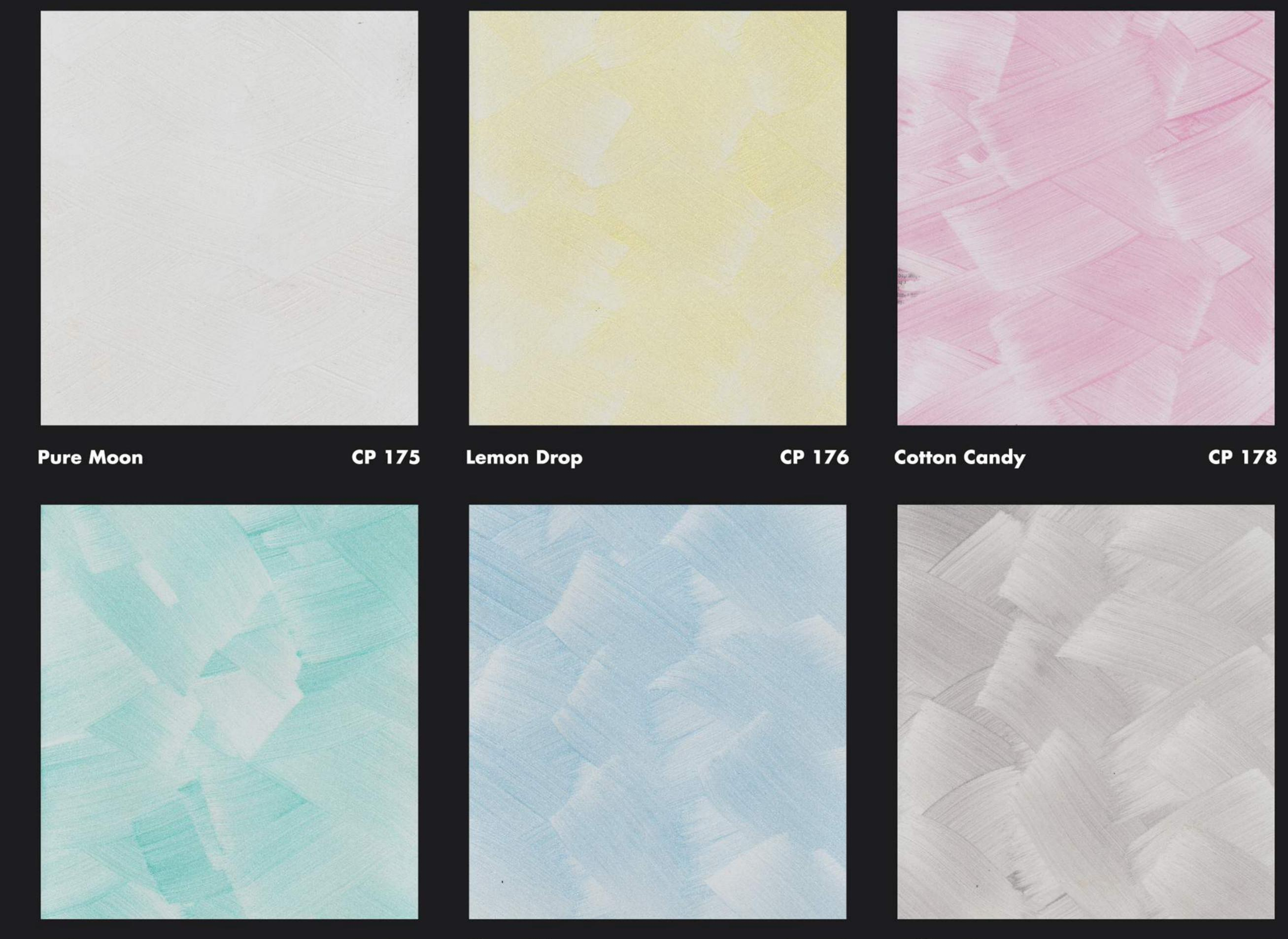
Sunny Day

CG 183

Modern Mojito

CG 185

### **CLOUD PEARL**




#### Jade Escape

#### **Clear Skies** CP 181

#### **Falling Star** CP 179

CP 182

All colours shown in this colour card are as close to actual Nippon Paint colours as modern printing techniques permit. Colour appearance/finishing will vary according to amount of coats, style of strokes applied and individual painting methods.



# SNOW FROST






Base colour **Desert Fire YO 1150T** Glazed over with **Snow Frost** 

Base colour Soft Cushion YO 1223P Glazed over with **Snow Frost** 

01



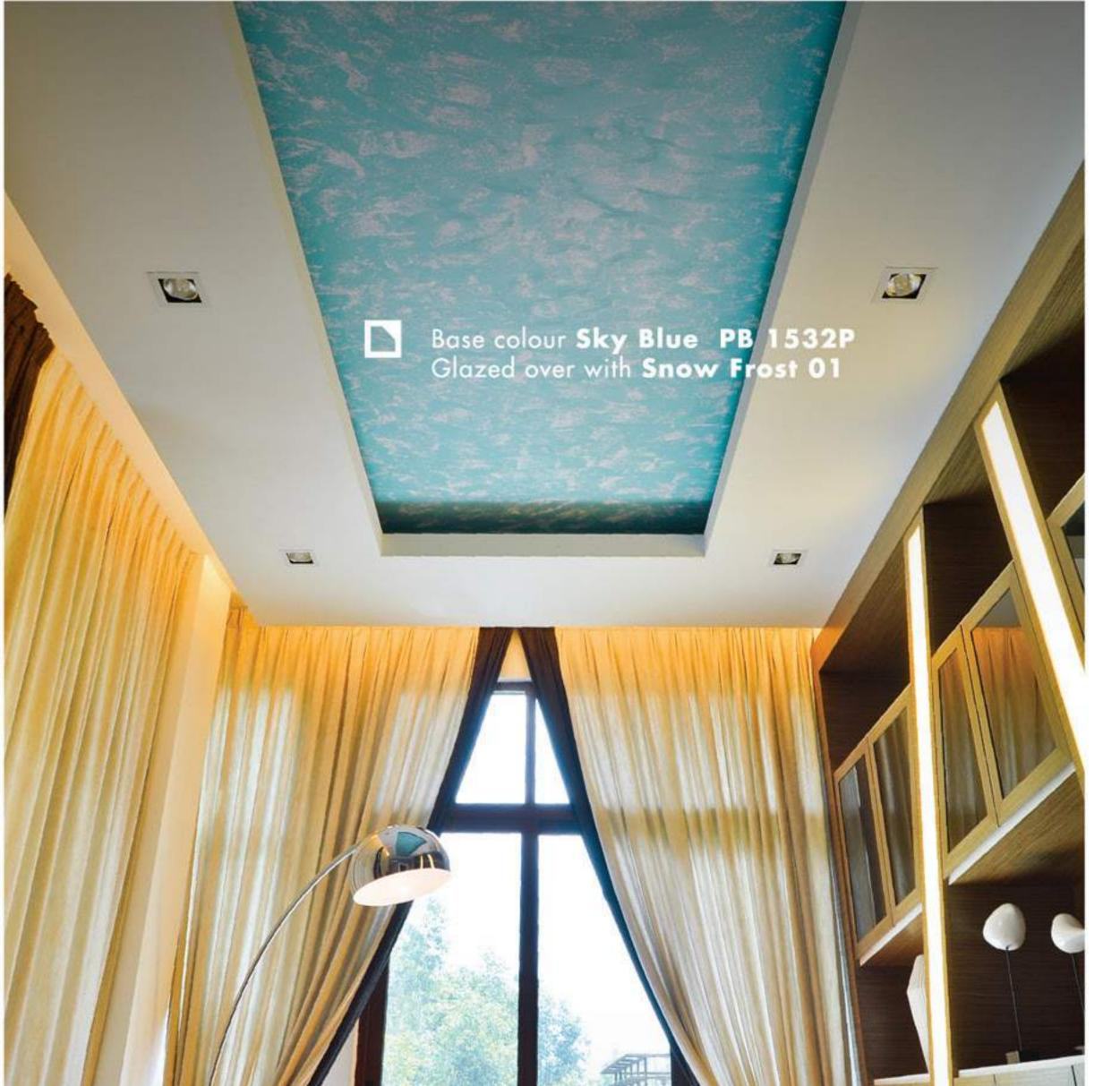
Base colour **Warley Rose** R 1305P Glazed over with **Snow Frost** 

01

01

01

01









Base colour September Rain **PB 1487P** Glazed over with **Snow Frost** 01






All colours shown in this colour card are as close to actual Nippon Paint colours as modern printing techniques permit. Colour appearance/finishing will vary according to amount of coats, style of strokes applied and individual painting methods.



Base colour **Sky Delight BGG 1579P** 



Base colour **Crisp Green BGG 1613P** 



Base colour **Young Shoot BGG 1678T** 







Base colour **Granite Rock** N 1980T

Glazed over with **Snow Frost** 

**BGG 1569D** 

**Out At Sea** 

Base colour

Glazed over with **Snow Frost** 01

Glazed over with **Snow Frost** 01

Glazed over with **Snow Frost** 01

01

Glazed over with **Snow Frost** 

Glazed over with **Snow Frost** 01

01







All colours shown in this colour card are as close to actual Nippon Paint colours as modern printing techniques permit. Colour appearance/finishing will vary according to amount of coats, style of strokes applied and individual painting methods.


**Note:** Colours representations on website may vary from actual paint colours. Visit your nearest Nippon Paint Colour Creations outlet(s) to get a physical colour card to confirm your colour choices.

Base colour
Exotic Bloom
R 1296D
Glazed over with
Gold Frost

03



# PEARL FROST










Base colour **Coronette Orange** YO 1183A Glazed over with Pearl Frost

02



Base colour Fantasy Green AC 2110A Glazed over with Pearl Frost 02





02

02



Base colour
September Rain
PB 1487P
Glazed over with
Pearl Frost

	Base colour
	Lavender Print
	PB 1434T
	Glazed over with
02	Pearl Frost


Base colour	
<b>Coral Expression</b>	
R 1275D	
Glazed over with	
Pearl Frost	02



All colours shown in this colour card are as close to actual Nippon Paint colours as modern printing techniques permit. Colour appearance/finishing will vary according to amount of coats, style of strokes applied and individual painting methods.











Base colour Willow Branch BGG 1772D



**Fantasy Green** AC 2110A



Base colour **Quarry Pebble** N 1985P





Base colour **Amazing Touch** N 1924D


Glazed over with **Pearl Frost** 02 Glazed over with **Pearl Frost** 

Glazed over with Pearl Frost 02

02




















# CLOUD PEARL

Base colour Swanlike OW 1021P Glazed over with Pure Moon	CP 175	Base colour Swanlike OW 1021P Glazed over with Lemon Drop	CP 176	Base colour Yellow Bag YO 1136P Glazed over with Pure Moon	CP 175	Base colour Dry Bamboo BGG 1693T Glazed over with Lemon Drop	CP 176	Base colour <b>Petite Peach</b> <b>YO 1188P</b> Glazed over with <b>Lemon Drop</b>	CP 176	Base colour Bubblegum YO 1210T Glazed over with Pure Moon	CP 175








Base colour Apparition PB 1488P Glazed over with CP 175 **Pure Moon** CP 175

Base colour September Rain PB 1487P Glazed over with Cotton Candy CP 178



Base colour Lavender Print PB 1434T Glazed over with **Clear Skies** CP 179



CP 179

Base colour

**PB 1492D** 

Purple Edge

Glazed over with

**Clear Skies** 

Base colour **Turkish Tile BGG 1590D** Glazed over with Jade Escape CP 181



Base colour **Birch Patina** N 1852P



Base colour **Pebble Walk** N 1817P



Base colour **Tavern Buff** N 1867P



Base colour Shipsgate N 1857T



Base colour Single Blade **BGG 1791T** 

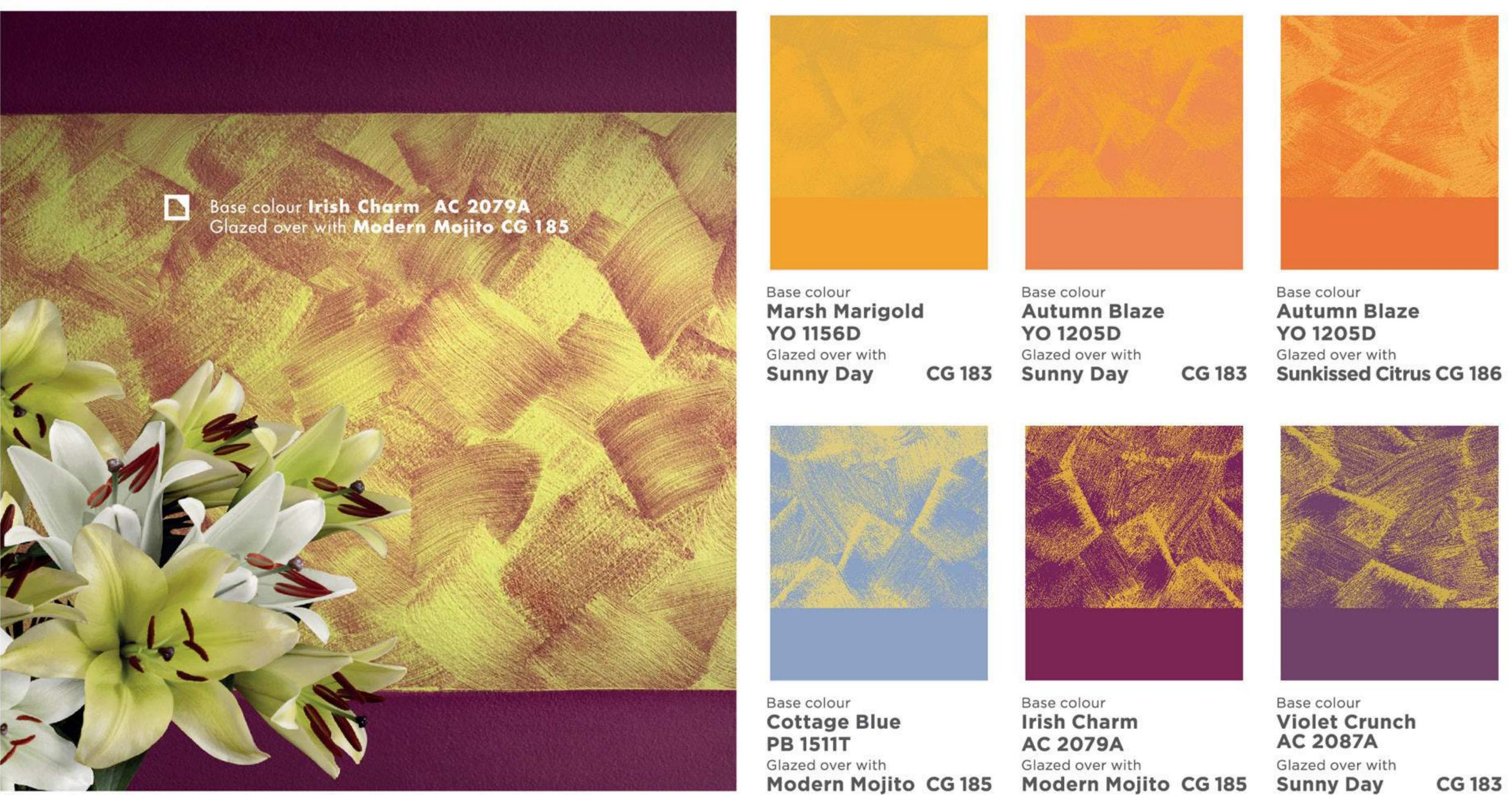


Base colour Spring Vigor **BGG 1681D** 

Glazed over with **Clear Skies Clear Skies** CP 179 CP 176 Pure Moon CP 175 Pure Moon CP 175 Pure Moon CP 175 CP 179 Lemon Drop



# CLOUD GOLD



All colours shown in this colour card are as close to actual Nippon Paint colours as modern printing techniques permit. Colour appearance/finishing will vary according to amount of coats, style of strokes applied and individual painting methods.

Note: Colours representations on website may vary from actual paint colours. Visit your nearest Nippon Paint Colour Creations outlet(s) to get a physical colour card to confirm your colour choices.

CG 183 Sunny Day






Base colour Warley Rose R 1305P Glazed over with Cotton Candy CP 178



**Too Shy** R 1313P Glazed over with Cotton Candy CP 178

Base colour



Base colour Too Shy R 1313P Glazed over with Cotton Candy CP 178 









All colours shown in this colour card are as close to actual Nippon Paint colours as modern printing techniques permit. Colour appearance/finishing will vary according to amount of coats, style of strokes applied and individual painting methods.

Base colour Engaging **BGG 1584T** Glazed over with Falling Star

Base colour **Blue Breeze BGG 1585P** Glazed over with CP 182 **Clear Skies** CP 179

Base colour **Sky Delight BGG 1579P** Glazed over with Jade Escape CP 181

Base colour Base colour Base colour Base colour Base colour Base colour Villa Green **Pine Bud Quarry Pebble** Weatherbell **Smithy Tool Braintree Road** 

<b>BGG 1682T</b>		BGG 1802P		N 1985P		N 1993P		N 1997T		N 1920T	
Glazed over with											
Lemon Drop	CP 176	Jade Escape	CP 181	Pure Moon	CP 175	Falling Star	CP 182	Falling Star	CP 182	Falling Star	CP 182















Base colour	Base colour	Base colour	Base colour	Base colour	Base colour
<b>Tempest Sea</b>	<b>Terrestrial Green</b>	Sandle Tan	<b>Firewood</b>	Expresso	<b>Braintree Road</b>
<b>AC 2107A</b>	<b>BGG 1800D</b>	BGG 1707D	<b>N 1856D</b>	AC 2135A	<b>N 1920T</b>
Glazed over with	Glazed over with	Glazed over with	Glazed over with	Glazed over with	Glazed over with

# MORE THAN JUST SPECIAL EFFECTS



Momento<sup>®</sup> is also formulated with low VOC and contains no lead, mercury, chrome or heavy metals. It is recommended for interior walls.

✓ No Bubbling
✓ No Peeling
✓ Long Lasting
✓ Works Well with Uneven Walls

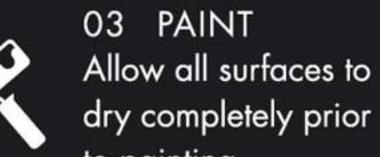
Apply Momento® Special Effect Paint with the Momento® Toolkit for best results.





01 REPAIR
Remove all loose, defective paint or
powdery residue. Repair cracks and

 O2 CLEAN
Clean the area thoroughly and let dry - it must be free from dirt, grease and other foreign matter.



04 PROTECTION Safeguard your masterpiece against dirt and water with

uneven surfaces with Multi-purpose Joint Compound.

to painting.

1 to 2 coats of Momento® Clear Coat.

# Create your FROST masterpiece

Apply 1 coat of any FROST variant on existing wall colour using 45 degree strokes in one direction.



Scan to watch the instruction video.



Apply 1 coat of any CLOUD variant on existing wall colour using irregular criss-cross strokes.



Scan to watch the instruction video.

# Create your CLOUD masterpiece

# <section-header>





NIPPON PAINT (M) SDN. BHD. (7516-H) Lot I-17, Taman Perindustrian Subang Utama, Jalan SU 4, 40300 Shah Alam, Selangor Darul Ehsan, Malaysia. 2 1-800-88-2663 © customercare@nipponpaint.com.my 3 www.nipponmomento.com @facebook.com/nipponpaintmalaysia

CONTACT US NOW 1-800-88-2663

MALAYSIA • HONG KONG • INDIA • PHILIPPINES • VIETNAM • INDONESIA • THAILAND • KOREA • CHINA • BANGLADESH • SINGAPORE • TAIWAN • JAPAN • SRI LANKA • PAKISTAN